REDUCING AMMONIA AND CHROMIUM CONCENTRATION IN BATIK WASTEWATER BY VETIVER (*CHRYSOPOGON ZIZANIOIDES* L.) GROWN IN FLOATING WETLAND

EFFENDI, H. 1* – Margaretha, J. A. 2 – Krisanti, M. 3

¹Center for Environmental Research, Bogor Agricultural University, Indonesia

²Program of Natural Resources and Environmental Management, Bogor Agricultural University, Indonesia

³Department of Aquatic Resources Management, Bogor Agricultural University, Indonesia

*Corresponding author e-mail: hefni_effendi@yahoo.com

(Received 12th Feb 2018; accepted 9th May 2018)

Abstract. Waste of batik industry that is not well processed potentially contaminate the aquatic environment. Liquid waste concentration of 0%, 50%, 75%, and 100% was applied to vetiver (*Chrysopogon zizanioides* L.) grown in floating wetland system for treatment of batik industry liquid waste. Research was conducted in Akademi Kimia Analis (AKA) Bogor, Indonesia. This study aimed to determine the ability of vetiver for reducing the concentration of NH₃ and NH₄⁺, TAN, BOD, COD, and total chromium. 50% of batik waste water was revealed to be the most suitable concentration treated by vetiver in floating wetland, since it could reduce not only ammonia, confirmed by biplot analysis, but also 40.29% total chromium concentration.

Keywords: ammonia, batik, chromium, wastewater, wetland

Introduction

The batik industry in Indonesia has been progressing very rapidly, especially after UNESCO designated Indonesian batik as a Masterpiece of Oral and Intangible Heritage of Humanity on 2 October, 2009. Raw materials for batik production such as chemicals in the form of dyes and supporting materials such as water used in the washing and rinsing process, potentially become batik liquid waste. Batik is mostly produced in home industries that do not have wastewater treatment. The batik liquid waste is directly disposed to canals or rivers, causing a negative impact on the environment. There are two types of dyes used in batik product, namely natural and synthetic. Natural dyes include indigosol and remazol black B (Holkar et al., 2014) and synthetic dyes are nitroso, nitro, azo, stilben, diphenyl methane, triphenyl methane, acridine, kinolin, indigoida, aminokinone, anine and indophenol (Al-kdasi, 2004). Various metal complex dyes (chromium, cobalt, copper and nickel complex dyes) are widely used in textile industries as coloring agent (Aksu and Balibek, 2010). The use of chromium metal in the textile dyeing process will have an impact on the environment and cause poisoning in waters (Akar and Tunali, 2006). The presence of chromium in waters is found in two forms: chromium valence III (Cr³⁺) and Chromium VI (Cr⁶⁺) ions. Chromium valence VI is more toxic than Chromium valence III as it is difficult to decompose.

Phytoremediation is a cost effective and ecofriendly technique to clean contaminated soil and wastewater. Phytoremediation is the use of green plants including forb grass and wood species to remove environmental contamination such as heavy metals, trace elements, organic compounds, and radioactive compounds in soil or water (Hegazy et al., 2011; Mojiri, 2012) to absorb pollutants. *C. zizanioides* exhibits good growth when grown on some types of wastes, such as fish farming wastes in aquaponic systems (Effendi et al., 2015a, b, c, 2016), crude oil contaminated waters (Effendi et al., 2017), tofu production wastewater (Seroja et al., 2018). It can improve the quality of the wastewater (Bedewe, 2010; Boonsong and Chansiri, 2008; Yeboah et al., 2015) and decrease Trichloroethylene (TCE) from contaminated soil by 98% (Janngam, 2010). In addition, *C. zizanioides* is able to absorb N and P (Darajeh, 2014), heavy metals, tolerant to herbicides and pesticides (Truong et al., 2010); to utilize tilapia cultivation waste (Delis et al., 2015), freshwater crayfish cultivation waste (Effendi et al., 2015b), and vaname shrimp aquaculture waste (Syafrudin, 2015); lowering chromium content in mud (Rodríguez et al., 2010). The research aimed at using vetiver plant in reducing NH₃, NH₄, TAN, BOD, COD, and total chromium of batik liquid waste in floating wetland system.

Materials and method

Liquid waste originated from batik industry in Jababeka Cikarang industrial area, Indonesia. Water quality analysis was conducted at the Laboratory of Environmental Test and Laboratory of Polytechnique of Akademi Kimia Analis (AKA) Bogor. The study used *C. zizanioides* as a pyhtoremediator plant. The treatments consisted of wastewater concentration of PL0 control (0% waste), PL50 (50% waste), PL75 (75% waste), and PL100 (100% waste) with triplicates. Into each batik liquid waste treatment was spiked Potassium dichromate as Cr^{6+} to increase chromium concentration up to 2 ppm. Concentration of the added chromium content refers to the Regulation of the Minister of Environment No. 5 of 2014 on waste of batik and textile industry of 0.5-1 ppm.

C. zizanioides are washed and placed in a plastic tube stored in a container (25 L) of water and nutrient solution of A & B mix consisting of N, P, K, Mg, B, Cu, Mn, Mo, and Fe. Each container comprised of 6 pots containing 3 clumps vetiver of each pot. The plants were acclimatized for 3 weeks in floating wetland system where the roots were submerged in the water (Darajeh, 2014) before used.

Water quality parameters of temperature, Total Suspended Solid (TSS), pH, total ammonia (NH₃), ammonium (NH₄), Total Ammonia Nitrogen (TAN), Biochemical Oxygen Demand (BOD), Chemical Oxygen Demand (COD) and total chromium (in water, root, leaf) were determined. Measurements were taken weekly, referring to APHA (2012). NH₄⁺ (*Eq. 1*) and NH₃ (*Eq. 2*) concentrations were calculated as follows (*Table 1*) (Strickland and Parsons, 1972).

$$NH_{4^{+}}(mg/l) = \frac{TAN}{1 + antilog(pH - pKa)}^{+}$$
(Eq.1)

$$NH_{3}(mg/L) = TAN - NH_{4^{+}}$$
 (Eq.2)

Table 1. Value of pKa according to value of temperature

Temperature (°C)	5	10	15	20	25	30
рКа	9.90	9.73	9.56	9.40	9.24	9.09

APPLIED ECOLOGY AND ENVIRONMENTAL RESEARCH 16(3):2947-2956. http://www.aloki.hu • ISSN 1589 1623 (Print) • ISSN 1785 0037 (Online) DOI: http://dx.doi.org/10.15666/aeer/1603_29472956 © 2018, ALÖKI Kft., Budapest, Hungary Statistical analysis was performed using ANOVA followed by Duncan test (p < 0.05). Correlation of Pearson and biplot analysis were also calculated using SAS software version 9.1.

Results and discussion

Growth performance of vetiver as phytoremediator of batik production wastewater is elaborated in detail and published elsewhere (Tambunan et al., 2018). Below water quality improvement is described following remediation process, considering especially nitrogen concentrations (TAN, NH_4^+ , NH_3) and chromium reduction. Initial characteristic of batik wastewater is presented in *Table 2*.

Parameter	Unit	Batik/textiles wastewater	Regulation of the Minister of Environment No 5, 2014
Temperature	°C	30	
TSS	mg/L	268	50
pH	-	9.8	6.0 - 9.0
Total ammonia	mg/L	1.27	8.0
BOD	mg/L	966.83	60
COD	mg/L	2900.48	150
Total chromium	mg/L	2.34 (spike)	1.0

Table 2. Characteristics of inlet of batik wastewater (Tambunan et al., 2018)

Temperature ranged from 28.10 to 29.10 °C. Based on statistical analysis, the temperature during the treatment was not significantly different, but observation time had significant effect on temperature (p < 0.05). The pH ranged between 7.30-9.76, pH on day T0-T28 was not significantly different (p > 0.05), however when compared with day T35-T49 it was significantly different (p < 0.05). According to Singh et al. (2014) plants effectively absorbed waste at pH of 6-9. pH 7-8 is the optimal pH for vetiver in removing BOD, while at pH < 5 vetiver performance in eliminating BOD ranged 10-40%. High pH (12) can inhibit vetiver performance (Darajeh, 2016).

BOD in all treatments ranged 1.80 - 3.68 mg/L, meanwhile before treatment BOD was 117.28 mg/L (PL50), undergoing reduction (97.76-98.47%) after treatment. Each treatment and observation time had significant effect on BOD (p < 0.05). *Figure 1* shows the fluctuations of the BOD during observation time. Drastic decline occurred on day T7 and T14, reducing BOD concentration occurred until T49. COD after treatment ranged 60.89-95.18 mg/L (initial range of 773.50-806.00 mg/L). Statistical analysis of each treatment and time of observation pointed out significant effect on COD (p < 0.05). It is shown in *Figure 2* that from T0 to the end of the observation for each treatment, COD showed the same pattern of decline, but from T14 to T21 increased from 152 mg/L to 262 mg/L, followed by a subsequent decrease at the end of the observation.

Total Ammonia Nitrogen (TAN) consists of unionized ammonia (NH₃) and ionized ammonia (NH₄⁺). Ammonia (NH₃) is toxic to aquatic organisms, while ammonium (NH₄⁺) is harmless and it is in a form that plants can harness as a source of nutrient (Effendi, 2003). The percentage of NH₃ in the waters decreased with decreasing pH and

water temperature. TAN concentration increased from day T0-T7, then decreased drastically on day T14 (*Fig. 3*). Degradation of organic matter inhibits the rate of nitrification thus disrupting bacterial growth, inhibiting ammonia oxidation, and causing accumulation of TAN (Chen et al., 2005). Ammonia is water-soluble and very harmful to fish, and most tropical species that are generally more sensitive to ammonia (Effendi et al., 2015c; Wang and Leung, 2015). In this study the ammonia concentration increased on day 7, then decreased on day 14 drastically (*Fig. 4*).

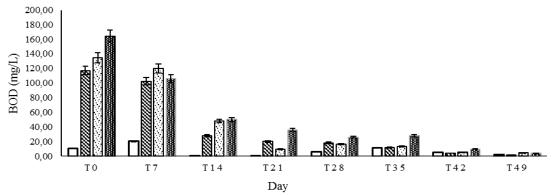


Figure 1. BOD decrease during the observation period. Description: □ PL0 (without waste 0%), □ PL50 (50% waste), ■ PL75 (75% waste), ■ PL700 (100% waste)

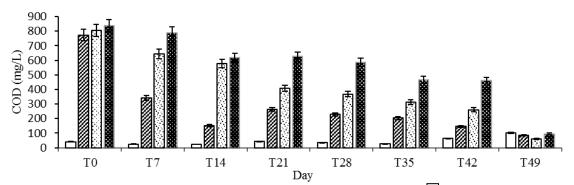


Figure 2. COD decrease during the observation period. Description: □ PL0 (without waste 0%), ⊡ PL50 (50% waste), **Ⅲ** PL75 (75% waste), **ℕ** PL100 (100% waste)

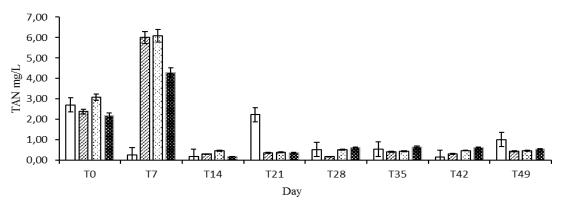


Figure 3. Total ammonia nitrogen (TAN) reduction during observation period. Description: □ *PL0 (without waste 0%),* **≥** *PL50 (50% waste),* **≥** *PL75 (75% waste),* **≥** *PL100 (100% waste)*

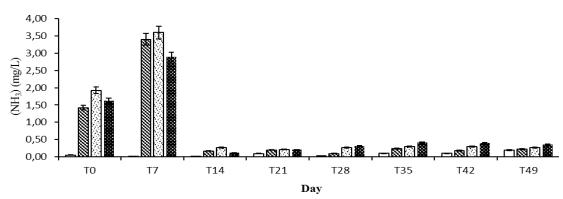


Figure 4. Ammonia reduction during observation period. Description: □ PL0 (without waste 0%), N PL50 (50% waste), □ PL75 (75% waste), □ PL100 (100% waste)

The NH₃ concentrations at the end of the observations for the PL0, PL50, PL75 and PL100 treatments were 0.19 mg/L, 0.22 mg/L, 0.26 mg/L, 0.35 mg/L, respectively. Initial total ammonia concentration was 1.42-1.92 mg/L. The NH₃ difference occurred at day 14. Percentage of NH₃ removal in each treatment of PL50, PL75 and PL100 was 84.51%, 86.47% and 78.14%, respectively. The results of this study are not much different from the research of Effendi et al. (2015b) of 84.6% NH₃ removal in freshwater lobster cultivation waste using kale, but this result is higher than the result of Delis et al. (2015) with NH₃ removal in shrimp farming waste in wetland system.

Figure 5 shows the NH_4^+ concentration which increased on day 7, then decreased until day 49. Decreasing NH_4^+ during the experiment indicated that the vetiver could absorb and utilize NH_4^+ . High NH_4^+ fluctuations during the study were observed in PL0 (control), where day T0 and day T21 increased and decreased until day T49. The highest percentage of NH_4^+ degradation (82.57%) existed at PL75, greater than the result of research on shrimp farming waste in hydroponic system (Syafrudin et al., 2015).

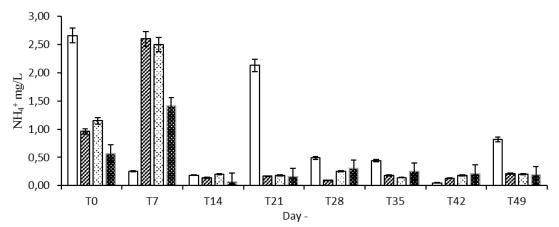


Figure 5. Ammonium (NH₄⁺) reduction during observation period. Description: □ PL0 (without waste 0%), ☑ PL50 (50% waste), ☑ PL75 (75% waste), ☑ PL100 (100% waste)

Percentage of TSS decreases at PL50, PL75, and PL100 were -38%, -49%, and -72% respectively, indicating that an increase of TSS took place (*Table 3*). This is likely due

to the addition of AB mix nutrients and remediation process with vetiver, so that TSS at the end of the observation (1183 mg/L) was greater than that at the beginning of the experiment (1673 mg/L). The higher the concentration of waste was the higher TSS concentration could be observed. The organic and inorganic compounds contained in the wastewater are bonded in suspended material (Effendi, 2003). Water quality parameters at PL100 generally had the smallest percentage of decline compared to those at PL50 and PL75.

Parameter	T	PL50		Reduction	PL75		Reduction	PL100		Reduction	
	Unit	Start	End	(%)	Start	End	(%)	Start	End	(%)	
TSS	mg/L	1183	1637	-38	1579	2346	-49	2127	3668	-72	
pН	-	9.30	9.13	1.75	9.35	9.24	1.08	9.56	9.39	1.72	
TAN	mg/L	2.38	0.44	81.69	3.07	0.46	85.01	2.19	0.54	75.52	
$\mathrm{NH_4^+}$	mg/L	0.96	0.56	77.50	1.15	0.60	82.57	0.57	0.39	67.17	
NH ₃	mg/L	1.42	0.22	84.51	1.92	0.26	86.47	1.62	0.35	78.46	
BOD	mg/L	117.28	1.80	98.47	134.77	2.52	98.13	164.21	3.68	97.76	
COD	mg/L	773.50	84.72	89.05	806.00	60.89	92.45	788.64	95.18	88.65	
Total chromium	mg/L	1.07	0.64	40.29	1.52	0.99	34.87	2.17	1.98	8.85	

Table 3. Reduction percentage of all water quality parameters of each treatment

TAN at each treatment was significantly different, but ammonium (NH_4^+) was not significantly different. Meanwhile, NH₃ concentration at PL0 was significantly different from NH₃ at PL50, PL75, and PL100. The percentage of NH₃ reduction for each treatment was PL50 (84.51%), PL75 (86.47%), and PL100 (78.46%). Fluctuation of TAN and ammonium at PL0 throughout the experiment might be related to the fact that the plant is naturally associated with bacteria living in its root submerged in the system.

The results of this study are still lower than the research using lettuce with percentage of NH₃ decrease of 90.1% (Effendi et al., 2015c), but higher than research using the combination of *Ipomea aquatica* and bacteria in the aquaponic system as much as 81% (Effendi et al., 2015d). Ammonia when discharged into the waters will disturb the life of aquatic biota such as fish (Effendi et al., 2015c). Meanwhile total chromium was significantly different in all treatments. In addition, total chromium reduction decreased with increasing waste concentration namely 40.29% (50% waste), 34.87% (75% waste), and 8.85% (100% waste). Bioremediation of chromium complex dyes in synthetic solutions and actual effluent was performed using growing *Aspergillus tamarii* in batch and continuous bioreactors. Maximum removal of chromium (94.00 \pm 0.10 and 77.50 \pm 0.10%) was obtained from synthetic solutions (100 mg/L) of acid brown 45 and acid blue 158 dyes, respectively in batch mode using *Aspergillus tamarii* (Ghosh et al., 2017). Chromium accumulation in root and leaf is presented in *Table 4*.

Plant growth parameters (clump, wet weight) correlated positively with nitrogen (TAN, NH₄, NH₃), BOD and COD with significant level of 0.05. This illustrated that plant might utilize nutrient resulting from organic substance decomposition. Meanwhile wet weight and Relative Growth Rate (RGR) correlated negatively with TSS (-0.761) and total chromium (-0.310), implying that both parameters disrupted the growth of plant (*Table 5*).

Donomotor	Concentration (mg kg ⁻¹)								
Parameter	PL0	PL50	PL75	PL100					
Root	0.45	18.28	27.17	33.52					
Leaf	0.88	1.27	0.96	0.86					
Total accumulation	1.33	19.56	28.12	34.37					

Table 4. Accumulation of Cr in vetiver (Tambunan et al., 2018)

Description: PL0 = vetiver control (*C. zizanioides*) without waste, PL50 = vetiver in 50% wastes + 50% water, PL75 = vetiver in 75% wastes + 25% water, PL100 = vetiver in 100% waste

Parameter	Height	NH ₃	NH ₄	pН	Temp	COD	Total chromium	TSS	BOD	TAN	Clump	Wet weight	RGR
Height	1.000	-0.455	-0.299	0.081	-0.386	-0.633	-0.421	-0.040	-0.620	-0.487	-0.593	-0.219	0.936
NH_3	-0.455	1.000	0.130	0.373	0.172	0.706	0.460	0.044	0.628	0.682	0.453	0.251	-0.423
NH_4	-0.299	0.130	1.000	-0.597	0.231	-0.002	-0.309	-0.371	0.021	0.814	0.417	0.263	-0.263
pН	0.081	0.373	-0.597	1.000	-0.213	0.461	0.697	0.561	0.369	-0.221	-0.256	-0.211	0.052
Temp	-0.386	0.172	0.231	-0.213	1.000	0.199	0.147	-0.096	0.266	0.271	0.379	0.218	-0.266
COD	-0.633	0.706	-0.002	0.461	0.199	1.000	0.569	-0.023	0.903	0.413	0.687	0.420	-0.581
Total chromium	-0.421	0.460	-0.309	0.697	0.147	0.569	1.000	0.784	0.542	0.042	-0.054	-0.310	-0.500
TSS	-0.040	0.044	-0.371	0.561	-0.096	-0.023	0.784	1.000	-0.012	-0.247	-0.597	-0.761	-0.175
BOD	-0.620	0.628	0.021	0.369	0.266	0.903	0.542	-0.012	1.000	0.385	0.649	0.392	-0.573
TAN	-0.487	0.682	0.814	-0.221	0.271	0.413	0.042	-0.247	0.385	1.000	0.573	0.341	-0.441
Clump	-0.593	0.453	0.417	-0.256	0.379	0.687	-0.054	-0.597	0.649	0.573	1.000	0.775	-0.527
Wet weight	-0.219	0.251	0.263	-0.211	0.218	0.420	-0.310	-0.761	0.392	0.341	0.775	1.000	-0.133
RGR	0.936	-0.423	-0.263	0.052	-0.266	-0.581	-0.500	-0.175	-0.573	-0.441	-0.527	-0.133	1.000

Table 5. Pearson correlation analysis of each parameter

The results of biplot analysis are shown in Figure 6.

Biplot (axes F1 and F2: 95.38%)

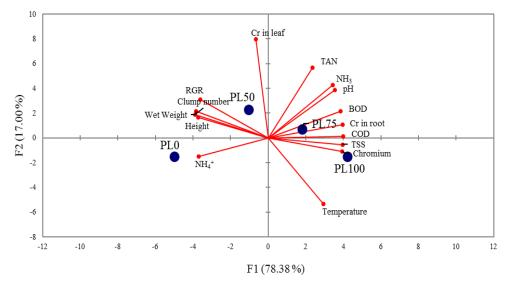


Figure 6. Biplot analysis between each treatment and all parameters

APPLIED ECOLOGY AND ENVIRONMENTAL RESEARCH 16(3):2947-2956. http://www.aloki.hu • ISSN 1589 1623 (Print) • ISSN 1785 0037 (Online) DOI: http://dx.doi.org/10.15666/aeer/1603_29472956 © 2018, ALÖKI Kft., Budapest, Hungary

Different treatments (PL0, PL50, PL75 and PL100) are illustrated by bold dots. These four points show the proximity of treatment with growth and water quality parameter. The parameters that have dominant proximity to PL0 and PL50 are mostly plant growth parameters (clump number, height, weight wet, RGR). This phenomena denoted that 50% waste was better for supporting the growth of plant compared to 75% and 100% waste. Meanwhile PL75 and PL100 were surrounded by water quality parameters (TAN, NH₄, BOD, COD, pH, TSS, chromium in water), as consequences of larger concentration of waste. Conversely, growth of plants in the form of plant height, wet weight and number of clumps become lower with increasing concentration of waste, since those parameters were away from PL75 and PL100 in biplot analysis.

Conclusion

In this particular research, 50% of batik waste water treated by vetiver in floating wetland was revealed as the most suitable concentration, resulting in better water quality parameter reduction, and total ammonia concentration reduction.

This research result provides simple promising biological treatment of batik production wastewater instead of chemical treatment. The application of this research in batik production wastewater location will soon be pursued.

Acknowledgements. We are deeply thankful to the AKA Bogor Polytechnic Test and Environmental Laboratory for providing support and facilities during the research.

REFERENCES

- Akar, T., Tunali, S. (2006): Biosorption characteristics of *Aspergillus flavus* biomass for removal of Pb(II) and Cu(II) ions from an aqueous solution. – Bioresour. Technol. 97: 1780e1787. DOI: 10.1016/j.biortech.2005.09.009.
- [2] Aksu, Z., Balibek, E. (2010): Effect of salinity on metal-complex dye biosorption by *Rhizopus arrhizus*. – Journal of Environmental Management 91: 1546e1555. DOI: 10.1016/j.jenvman.2010.02.026.
- [3] Al-Kdasi, A., Idris, A., Saed, K., Guan, C. T. (2004): Treatment of textile wastewater by advanced oxidation process. Global Nest the International Journal 6: 222–230.
- [4] APHA (2012): Standard Methods for the Examination of Water and Waste Water, 22sted. – American Public Health Association, Washington DC.
- [5] Bedewi, A. K. (2010): The Potential of Vetiver Grass for Wastewater Treatment. Haramaya University, Haramaya.
- [6] Boonsong, K., Chansiri, M. (2008): Domestic wastewater treatment using Vetiver grass cultivated with floating platform technique. AU JT. 12(2): 73–80.
- [7] Chen, Y. X., Yin, J., Wang, K. X. (2005): Long-term operation of biofilters for biological removal of ammonia. Chemosphere 58: 1023–1030.
- [8] Darajeh, N., Idris, A. Truong, P., Aziz, A. A. Bakar, R. A., CheMan, H. (2014): Phytoremediation potential of Vetiver system technology for improving the quality of palm oil mill effluent. – Hindawi Publishing Corporation. Advance Materials Science Engineering, Article ID: 683579.
- [9] Darajeh, N., Idris, A., Masoumi, H. R. F., Nourani, A., Truong, P., Sairin, A. (2016): Modelling BOD and COD removal from palm oil mill secondary effluent in floating wetland by *Chrysopogon zizanioides* (L) using response surface methodology. – Journal of Environmental Management 181: 343.

- [10] Delis, P. C., Effendi, H., Krisanti, M., Hariyadi, S. (2015): Treatment of aquaculture wastewater using *Vetiveria zizanioides* (Liliopsida, Poaceae). AACL 8: 616–625.
- [11] Effendi, H. (2003): Assessing of Water Quality for water Resources and Environmental Management. Kanisius, Jogyakarta.
- [12] Effendi, H., Delis, P. C., Krisanti. M., Hariyadi, S. (2015a): The performance of nile tilapia (*Oreochromis niloticus*) and vetiver grass (*Vetiveria zizanioides*) concurrently cultivated in aquaponic system. – Advance Environmental Biology 9(24): 382–388.
- [13] Effendi, H., Utomo, B. A., Darmawangsa, G. M. (2015b): Phytoremediation of freshwater crayfish (*Cherax quadricarinatus*) culture wastewater with spinach (*Ipomoea aquatica*) in aquaponic system. AACL 8(3): 421–430.
- [14] Effendi, H., Utomo, B. A. Darmawangsa, G. M. Hanafiah, D. A. (2015c): Wastewater treatment of freshwater crayfish (*Cherax quadricarinatus*) culture with lettuce (*Lactuca sativa*). – International Journal of Applied Environmental Science 1: 409–420.
- [15] Effendi, H., Utomo, B. A., Darmawangsa, G. M., Sulaeman, N. (2015d): Combination of water spinach (*Ipomea aquatica*) and bacteria for freshwater cryfish red claw (*Cherax quadricarinatus*) culture wastewater treatment in aquaponic system. – Journal of Advance Biology 6(3): 1072–1078.
- [16] Effendi, H., Wahyuningsih, S., Wardiatno, Y. (2016): The use of nile tilapia (*Oreochromis niloticus*) cultivation waste water for the production of romaine lettuce (*Lactuca sativa* L. var. longifolia) in water recirculation system. – Appl. Water Sci. DOI: 10.1007/s13201-016-0418-z.
- [17] Effendi, H., Munawaroh, A., Ayu, I. P. (2017): Crude oil spilled water treatment with *Vetiveria zizanioides* in floating wetland. – Egyptian Journal of Aquatic Research 43(2017): 185–193.
- [18] Ghosh, A., Dastidar, M. G., Sreekrishnan, T. R. (2017): Bioremediation of chromium complex dyes and treatment of sludge generated during the process. – International Biodeterioration and Biodegradation 119: 448–460.
- [19] Hegazy, A. K., Abdel-Ghani, N. T., El-Chaghaby, G. A. (2011): Phytoremediation of industrial wastewater potentiality by *Typha domingensis*. – International Journal of Environmental Science Technology 8(3): 639–648.
- [20] Holkar, C. R., Pandit, A. B., Pinjari, D. V. (2014): Kinetics of biological decolorisation of anthraquinone based reactive Blue 19 using an isolated strain of *Enterobacter* sp F NCIN 5545. – Technol. 173: 342–351. DOI: 10.1016/j.biortech.2014.09.108.
- [21] Janngam, J., Anurakpongsatorn, P., Satapanajaru, T., Techapinyawat, S. (2010): Phytoremediation: Vetiver grass in remediation of soil contaminated with Trichloroethylene. – Science Journal Ubon Ratchathani University 1(2): 52–57.
- [22] Mojiri, A. (2012): Phytoremediation of heavy metals from municipal wastewater by Typha domingensis. African Journal of Microbiology Research 6: 643–647.
- [23] Rodriquez, D. T., Cumana, A., Torealba, O., Posada, D. (2010): Use of Vetiver for the phytoremediation of Chromium in residual sludges in a tennery. – Revista Mexicana de Ciencias Agrícolas 1(2): 175–188.
- [24] Seroja, R., Effendi, H., Hariyadi, S. (2018): Tofu wastewater treatment using vetiver grass (*Vetiveria zizanioides*) and zeliac. Applied Water Science 8: 2. https://doi.org/10.1007/ s13201-018-0640-y.
- [25] Singh, V., Thakur, T., Mandal, P. (2014): Removal of lead and chromium from synthetic wastewater using *Vetiveria zizanioides*. Clean Soil Air Water 43(4): 538–543.
- [26] Strickland, J. D. H., Parsons, T. R. (1972): A Practical Handbook of Seawater Analysis. Fisheries Research Board of Canada, Ottawa, Canada.
- [27] Syafrudin, R. (2015): Artificial Wastewater Treatment System as Vaname Shrimp Culture (*Litopenaeus vannamei*) at Mesohaline Conditions. – Bogor Agricultural University, Bogor.

- [28] Tambunan, J. A. M., Effendi, H., Krisanti, M. (2018): Phytoremediating batik wastewater using vetiver *Chrysopogon zizanioides* (L). – Polish Journal of Environmental Studies 27(3): 1281–1288.
- [29] Truong, P. N., Foong, Y. K., Guthrie, M., Hung, Y. T. (2010): Phytoremediation of heavy metal contaminated soils and water using vetiver grass. – Environmental Engineering 11: 233–275.
- [30] Yeboah, S. A., Allotey, A. N. M., Biney, E. (2015): Purification of industrial wastewater with Vetiver Grasses (*Vetiveria zizanioides*): The case of food and beverages wastewater In Ghana. Asian Journal of Basic and Applied Science 2: 2313–7797.
- [31] Wang, Z., Leung, K. M. Y. (2015): Effects of unionized ammonia on tropical freshwater organisms: implications on temperate to tropic extrapolation and water quality guidelines. – Environmental Pollution 205: 240–249.