REDUCTION POSSIBILITY OF PHOSPHORUS USING WITH THE APPLICATION OF MYCORRHIZA IN PURPLE CONEFLOWER (ECHINACEA PURPUREA L.) THROUGH PHYSIOLOGICAL TRAITS AND ESSENCE YIELD UNDER DIFFERENT **IRRIGATION LEVELS**

RAFAT, N.¹ – YARNIA, M.^{2*} – MIRSHEKARI, B.¹ – RASHIDI, V.¹ – MOGHADAM, A. M. D.³

¹Department of Agriculture, Tabriz Branch, Islamic Azad University, Tabriz, Iran

²Department of Agronomy, Faculty of Agriculture, Tabriz Branch, Islamic Azad University, Tabriz, Iran

³Department of Agriculture, Shabestar Branch, Islamic Azad University, Shabestar, Iran

*Corresponding author e-mail: m.yarnia@yahoo.com

(Received 11th Jun 2018; accepted 2nd Aug 2018)

Abstract. The aim of this study was to investigate the effects of irrigation levels (irrigation after 70, 110 and 150 mm of pan evaporation), phosphorus fertilizer levels (non-application of phosphorus fertilizer and application of 25 and 50% of recommended doses) and different species of Mycorrhiza (nonapplication of mycorrhiza, application of Glomus intraradices, Glomus mossae, Glomus hoei and coapplication of the three species) on growth, essential oil production and physiological characteristics of medicinal plant, purple coneflower, in two crop years of 2015 and 2016. The study was performed in the form of split-split plot based on random block design. In most of the studied traits, decrease in water content for irrigation after 70 to 110 mm had no significant effect on vegetative traits and essential oil yield of purple coneflower. In irrigation after 150 mm of pan evaporation, despite a significant reduction of 44% in vegetative traits such as plant yield, the use of a number of fertilizer treatments, such as 50% of phosphorus application, combined with the application of mycorrhizal species and G. hoei species without phosphorus fertilizer, completely prevented the depressant effect of dehydration. In most of the traits, including wet and biological function per unit area, percentage of colonization, relative water content and aperture length, application of phosphorous fertilizer alone in full irrigation conditions (irrigation after 70 mm of pan evaporation), moderate dehydration (irrigation after 110 mm of pan evaporation) and severe dehydration (irrigation after 150 mm of pan evaporation), had no effect. The combined application of phosphorus and mycorrhiza fertilizer in irrigation after 70 and 150 mm of pan evaporation had no effect on the traits; however, at irrigation after 110 mm of pan evaporation, most of the treatment of combined application of phosphorus fertilizer and mycorrhiza increased significantly, especially in vegetative traits. Therefore, increase in the growth characteristics of purple coneflower at irrigation after 110 mm of pan evaporation with most fertilizer treatments did not affect these traits. The highest and lowest essential oil yields were obtained as 27.4 and 25.5 g in G. intraradices treatment with irrigation after 150 mm of pan evaporation and non-application of fertilizer with irrigation after 70 mm of pan evaporation. Considering the economic importance of the essential oil of purple coneflower, planting of this plant even in severe dehydration with the application of mycorrhiza may appear possible without reducing the essential oil yield, even though growth is negatively affected by dehydration.

Keywords: bio fertilizer, chemical fertilizer, drought, essential oil, physiological characteristic

Introduction

The purple coneflower (Echinacea purpurea L.), is an herbaceous and perennial plant. The active ingredients in the root and vegetative body of the various species of purple coneflower have anti-fungal, antibacterial and anti-viral properties. Medications

for prevention and also treating cold and respiratory illnesses are prepared from this plant (Chevallier, 1996). Chemical fertilizers increase the growth and production of active ingredients in medicinal and crop plants. However, the excessive use of these fertilizers without soil degradation, combined with severe crop agronomic practices and adverse management, leads to instability in agriculture and serious threats to the health of underground resources, the destruction of microorganisms and insects, soil degradation and soil organic matter reduction (Pajooheshgar et al., 2015). Phosphorus is the essential food ingredient of plants which plays an important role in maximizing production in crops. The efficiency of phosphorus application in crops is between 10 and 30% (Arshad et al., 2016). Reduction of inorganic phosphorus uptake is an appropriate strategy for reducing production cost. The application of mycorrhizal fungi is one of the suitable methods for reducing the amount of phosphorus consumed. The hypha massive fungi network effectively increases the absorption rate of the roots, allowing the plant to have more access to phosphorus. Phosphate ions are released into the heifers more rapidly than the roots, because they have a high tendency to absorb phosphorus in the hyphas and reduce threshold concentrations for absorption into the hyphas (Elbon and Valen, 2014). The results of several studies reveal the importance of mycorrhiza in helping plants with drought stress. One of the reasons for increasing resistance to stress is that, root colonization with mycorrhizal fungi in different plant species results in increased adsorption and proline production in drought stress conditions (Rapparini et al., 2013). Studies have shown that the effects of mycorrhizal fungi vary depending on the species of fungus. Das (2015) examined the type of mycorrhizal fungus in 12 herbal medicines and observed that, the type and intensity of fungal coexistence varied in different plants. Robinson et al. (2014) examined the effect of mycorrhiza on physiological growth and response of sesame. The application of mycorrhizal fungus enhanced the number of leaves, number of roots, the length of the aerial organ, the root biomass and chemical parameters. Total chlorophyll, chlorophyll a, chlorophyll b and carotenoids also increased with the use of mycorrhizal fungi. Mohseni et al. (2015) investigated the effect of inoculation with mycorrhizal fungi on cumin, and showed that the application of mycorrhizal fungus increased the number of branches, shoot dry weight, root length, root fresh weight, root volume, root diameter, root dry weight, root length density and root surface. Considering the importance of less water consumption and increasing plant tolerance to it and the role of mycorrhiza in these conditions on one hand, and reduction of the use of phosphorus fertilizer in line with sustainable agricultural goals on the other hand, the aim of this study was to investigate the effects of mycorrhiza species on the reduction of phosphorus in low irrigation conditions and response of some of physiological traits and yield and yield components of essence in Purple Coneflower (Echinacea purpurea L.) to these factors.

Materials and methods

In order to evaluate the effect of different species of mycorrhiza at different levels of phosphorus fertilizer application on some morpho-physiological traits of purple coneflower in dehydration conditions, an experiment was performed at Agricultural Station of Islamic Azad University, Tabriz, Iran during two crop years of 2015 and 2016. This area is located 5 km from Tabriz, at longitude 46° and 17' E, latitude 38° and 5' N, and 1360 m above sea level. Based on the cluster classification of Dumontron, the region has a semi-arid cold climate. The average annual temperature is 10 °C, the average annual temperature is 16 °C and the mean annual temperature is 2.2 °C.

average annual precipitation in this area is 271.3 mm (Khalilvand and Yarnia, 2016). The soil pH of the region is in the weak alkaline range (*Table 1*).

Organic carbon percent	Organic matter percent	Sand	Silt	Clay	Conductivity (ds/m)	рН	P (ppm)	K (ppm)	Potassium solution (mg/l)
1.7	2.9	76	13	11	1.56	7.53	25.7	7.7	45

Table 1. The results of physical and chemical analysis of the test site soil

The experiment was carried out as split-split plot in a completely randomized block design with three replications in two crop years of 2014 and 2015. The test factors include:

Different levels of dehydration as the main factor in three levels: Irrigation after 70 mm of evaporation from class A pan (control), irrigation after 110 mm of evaporation from class A pan (medium stress) and irrigation after 150 mm of evaporation from class A pan (severe stress). Phosphorus at three levels as a sub-factor: Non use of phosphorus, 25% and 50% recommended. The application rate of phosphorous fertilizer for treatment of 0 and 50% of the recommended dose was 25 and 50 kg of phosphorus fertilizer per hectare, respectively. Different species of mycorrhiza in five levels as sub-factor including: Non-use (control), Rhizophagus intraradices species (*G. intraradices*), Funneliformis mosseae (*G. mossae*), *G. hoci* species, and mixture of the three species.

For the test, land acquisition operations were performed in March 2014, with appropriate climatic conditions. After leveling the land, dimensions of 1.5×2 m was applied on the plot. Each plot has three rows of irrigated crops and a stack of 45 cm in east-west direction. The spacing of the subplots was one-to-one plot, the main plots were 1.5 m and the distance between the two blocks was 2 m. In early spring, after preparation of the land, different levels of phosphorus were applied based on the planting plan in the experimental plots. After the purple coneflower straws were prepared in mid-May, they were transported to the main land during the second to third leaf stages. Before planting, different strains of mycorrhiza (prepared from the Institute of Water and Soil) were based on the experimental map and 9 g were added to each straw. In the case of each mixed strain, 3 g were added to the planting site, and then transplantation was carried out. The straws were planted 30 cm apart from each other and in hot water stacks. Irrigation was done immediately after seedling. Irrigation was done every three to one day for the nesting. To combat weed, manual weeding was done at the required time. To supply nitrogen, 200 kg/ha of urea was applied in two steps: half of the recommended amount was applied after nesting, and the other half was applied at the 8-10 leaf stage and before application of the aqueous treatments. After the first flowers emerged, dehydration stress was applied on the basis of irrigation after evaporation from class A pan. Each irrigation was done after 70 ± 5 , 110 ± 5 and $150 \pm$ 5 mm of evaporation from class A pan. The daily evaporation rate of the pan, after reaching the desired amount for each treatment (70, 110 and 150 mm), indicated irrigation time.

The amount of irrigated water was calculated for each treatment based on the total water requirement, and by random sampling from three different parts of each plot and determining the percentage of soil water content; the amount was calculated at about

24 h before irrigation. To measure vegetative traits, 5 samples from each plot were harvested. To determine the vegetation factor, *Equation 1* was used:

$$ET_c = K_c \times ET_{0}$$
; and $ET_0 = K_{pan} \times E_p$ (Eq.1)

where, ETC and ETO are the plant and reference evapotranspirations, Kpan and Ep are the pan coefficient, respectively (Allen et al., 1998; Fazeli Rostampour et al., 2013).

Total volumes of irrigation water applied in the control treatment (Irrigation after 70 mm of evaporation) were 4885.7 and 5026.4 m³ in 2015 and 2016, respectively. The volume of water used in other treatments (irrigation after 110 and 150 mm of evaporation) were 3574.6, 3685.4, 2169.8 and 2344.1 m³, respectively; so the lowest volume of water used in the irrigation after 150 mm of evaporation in 2015.

Relative water content (RWC) was obtained after determining fresh weight (FW), saturation weight (TW) and dry weight (DW) of the 10 end leaves of the plant using the following formula (Eq.2; Levitt, 1980):

$$RWC = \left(\frac{FW - DW}{TW - DW}\right) *100 \tag{Eq.2}$$

To determine the biological yield, the specimens were kept in ventilated condition under shade conditions at room temperature for one month (25 °C) and after that, they were weighted with a weighing scale of 0.01 g and their average in grams was used in the study. Fresh weight of total organs of shoot (stem, leaf and flower) known shoot fresh weight. Flower shoots together with dried leaves in shade conditions were powdered using the mill and the essential oil was extracted by water distillation with Clevenger. A sample of 25 g of herbal powder was selected and it was put inside a balloon together with 5.00 ml of distilled water. It was then heated by a Clevenger device for three hours. The yellow-colored essence was collected and the dehydration rate and essential oil percentage were determined using sodium water-free sodium sulfate and diethyl ether. The essential oil yield was obtained by multiplying dry matter yield by essential oil percentage.

The Arnon method (1949) was used to determine the amount of chlorophyll a, b and total chlorophyll, and carotenoids content in mg per grams of fresh leaf weight (*Eq. 3*). For this purpose, 0.5 g of fresh leaves was washed with 5 ml of acetone 80% (*W*/*V*). After 15 min of centrifugation at 1000 rpm per minute and 4 °C, it reached 10 ml. The absorbance of the extract was read by spectrophotometer at 663, 645, 510 and 480 nm wavelengths and the following relationships were used to measure the parameters. In these relationships, C is chlorophyll, A is the wavelength, V is the volume of solution, and W is the leaf sample weight.

$$\begin{split} & C_{a} = 12.7 \ (A_{663}) - 2.69 \ (A_{645}) \times V/P50\% M0W \\ & C_{b} = 22.9 \ (A_{645}) - 2.69 \ (A_{663}) \times V/P50\% M0W \\ & C_{T} = 20.2 \ (A_{645}) + 8.02 \ (A_{663}) \times V/P50\% M0W \\ & Carotenoid = 7.6 \ (A_{480}) - 14.9 \ (A_{510}) \times V/P50\% M0W \end{split}$$
(Eq.3)

For assessment of the stability of cytoplasmic membrane, ion leakage measurement method was employed using a conductivity meter.

Statistical data analysis was performed based on statistical model of split-split plot test using SAS 9.1 software and the mean of the treatments was compared by Duncan's multi-range test method at 5% level. Diagrams were obtained with Excel software.

Results and discussion

The effects of experimental factors and compounds on the traits evaluated are presented in *Table 2*.

Number of flowering branches

In this study, interaction between the levels of irrigation and phosphorus fertilizers and interaction between levels of phosphorus fertilizer and mycorrhizal fertilizer treatment with regards to the number of flowering branches were significant (Table 2). Under irrigation conditions, change in irrigation water after 70 to 150 mm of pan evaporation had no significant effect on the number of flowering branches in the purple coneflower. Nevertheless, consumption of 25% of the recommended dose of phosphorus fertilizer with irrigation after 150 mm pan evaporation, the number of flowering branches as compared to irrigation after 70 mm pan evaporation was higher by 31.4%; this reaction appears to be due to an incremental effect of 25% of recommended dose of phosphorus fertilizer. In this study, number of flowering branches increased in consumption of 25 and 50% of the recommended dose of phosphorus with reduced water irrigation after 70 and 150 mm of pan evaporation (Fig. 1). Research has shown that dehydration reduces the number of branches produced; one of the main reasons is decrease in the amount and activity of the hormone, cytokine (DaCosta and Huang, 2007). The cytokine hormone plays an important role in the formation of side stems (Miyawaki et al., 2004). According to Evers et al. (2011), the branching depends on the presence of assimilates. While dryness reduces assimilate content in the plant (Ash et al., 2001), phosphorus that plays an important role in photosynthesis, production of photosynthetic materials and their transfer to various parts of plants, reduces the effects of dryness reduction (Khan et al., 2013; Hammond and White, 2008). Kotoky et al. (2015) also observed that application of phosphorus fertilizer significantly increases the number of branches produced in Aristolochia indica plant.

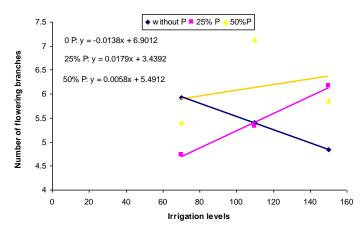


Figure 1. Effect of phosphorous on number of flowering branches under irrigation levels

S.O.V.	DF	Number of flowering branches	Biological yield	Shoot fresh weight	Leaf area index	Essence percent	Essence yield	Chlorophyll a content	Chlorophyll b content
Year (y)	1	274.01**	8122.57	3719.05	28.42**	0.99*	6.57	4.92	1253501
Error 1	4	5.94	4047.67	767.84	0.36	0.1	15.53**	18.43**	579642**
Irrigation levels (A)	2	16.14	106103.**	199331**	0.22	0.08	13.91*	22.3	89628.04
Y * A	2	5.62	1074.56	77.73	0.09	0.2	0.18	0.141	87870.36
Error 2	8	12.401*	1627.03	1155.09	0.14	0.1	2.31	9.77**	71788**
Phosphorus fertilizer levels (B)	2	8.133	5626.17	5140.49*	0.1	0.42*	4.09	8.866*	1985.786
Mycorrhizal specie (C)	4	12.58	10092**	9438.85**	0.02	0.04	4.36	4.97	5709*
A * B	4	20.311**	7775.09**	39542**	0.39*	0.31	4.42	10.469**	2309.149
A * C	8	10.153	5762.5*	12513.2**	0.13	0.11	9.38**	1.77	1283.794
B * C	8	11.75*	5722.01*	4390.61**	0.38*	0.31*	2.66	3.8	2491.6
A * B * C	16	6.36	5313**	4604.74**	0.2	0.17	3.35	3.062	2799.168
Y * B	2	6.45	1389.646	36.2	0.002	0.17	0.22	0.022	1690.288
Y * c	4	1.24	1660.921	33.89	0.29	0.03	0.39	0.11	4323.631
Y * B * C	8	1.2	1508.031	2.65	0.21	0.06	0.38	0.19	1871.82
Y * A * B	4	2.3	1410.989	13.41	0.1	0.01	0.2	0.0796	1528.395
Y * A * C	8	1.35	1366.123	7.89	0.1	0.1	0.3	0.249	1022.415
Y * A * B * C	16	0.81	1420.476	21.83	0.05	0.035	0.43	0.24	1833.318
Error 3	168	5.34	2221.842	1104.86	0.15	0.13	3.48	2.78	2099.487
CV (%)		40.95	32.97306	17.18	11.68	7.89	7.04	8.8	44.607

Table 2a. Combined variance analysis of studied traits in purple coneflower

*and **, respectively, represent significance at the probability level of 1 and 5%

S.O.V.	DF	Carotenoid content	Plasma membrane stability	Root colonization	Stoma length	Stoma width	Relative water content	Stoma resistance
Year (y)	1	4.802667	152.62	1737.87	34.13	2.314	54.8	25.42
Error 1	4	6.12**	39.67**	722.11**	11.4**	13.56**	56.86	11.08**
Irrigation levels (A)	2	7.67	8.55	47.11	1.35	2.8	99.27	45.08
Y * A	2	0.0008	4.58	41.55	2.01	0.72	9.05	1.8
Error 2	8	5 **	18.64*	37.09	1.12	5.25**	50.1	12.89**
Phosphorus fertilizer levels (B)	2	3.29	18.69	294.81	0.1	2.23	3.23	13.03*
Mycorrhizal specie (C)	4	4.5*	4.53	758.96**	3.24*	2.45*	525.61**	3.2
A * B	4	5.39*	5.34	713.84**	1.32	3.76*	311.86**	6.09
A * C	8	2.975	7.18	176.7	3.34**	3.32**	191.93*	4.1
B * C	8	4.101*	13.42	608.15**	1.02	3.29**	157.9	5.18
A * B * C	16	4.18**	27.27**	575.35**	2.16*	2.76**	347.78**	3.83
Y * B	2	0.016	3.803704	1.48	0.17	0.27	2.72	2.19
Y * c	4	0.015	1.41	5.25	0.23	0.16	2.37	1.97
Y * B * C	8	0.009	0.88	7.78	0.80	0.4	2.37	1.19
Y * A * B	4	0.06	2.47	10.9537	0.32	0.11	2.75	1.25
Y * A * C	8	0.052	2.88	1.61	0.72	0.14	2.76	1.84
Y * A * B * C	16	0.054	1.36	8.75	1.62	0.23	2.01	1.41
Error 3	168	1.609	7.96	109.32	1.21	1.24	89.91	2.85
CV (%)		25.361	12.51	28.1	17.12	27.96	23.64	51.12

Table 2b. Combined variance analysis of studied traits in purple coneflower (continued)

*and **, respectively, represent significance at the probability level of 1 and 5%

In this study, among the fertilizer treatment combinations, the highest number of flowering branches with 7.3% was obtained in the treatment of 25% recommended phosphorus dose combined with the mixture of all mycorrhiza species; the lowest was 4.1 which was associated with *G. hoei* application without phosphorus fertilizer application. In the present study, with 25% of recommended phosphorus fertilizer dose, the application of mycorrhiza fertilizer, and also in mixture, a significant increase of 48.9% in the number of purple coneflower branches was observed (*Table 3*). The most important role of mycorrhizal fungi is in increasing phosphorus absorption (Yadav and Aggarwal, 2015). Application of mycorrhiza increases phosphorus absorption via the use of fungi can increase the number of side flowering branches by increasing the production of assimilates. On the other hand, these microorganisms play an important role in the morphology of plants by releasing growth stimulants such as auxin and cytokine (Salvucci et al., 2010).

Table 3. Comparison of the mean of studied traits under the influence of phosphorous fertilizer levels and mycorrhizal fungi species

Phosphorus fertilizer levels (% of desired dose)	Mycorrhiza specie	Number of flowering branches	Leaf area index	Essential oil percentage	Essential oil yield
Non-use of phosphorus	Control	6.722 ab	3.444 abc	4.867 a	25.24 b
Non-use of phosphorus	G. intraradices	5.056 bcd	3.432 abc	4.733 abc	26.12 ab
Non-use of phosphorus	G. mossae	5.500 bcd	3.251 abc	4.729 abc	27.38 a
Non-use of phosphorus	G. hoei	4.167 d	3.326 abc	4.623 abc	27.03 ab
Non-use of phosphorus	Mixture of three species	5.333 bcd	3.524 ab	4.600 abc	25.35 b
25	Control	4.944 bcd	3.419 abc	4.689 abc	26.82 ab
25	G. intraradices	6.167 abc	3.369 abc	4.533 bc	26.36 ab
25	G. mossae	5.444 bcd	3.271 abc	4.778 ab	26.52 ab
25	G. hoei	5.889 abcd	3.229 bc	4.878 a	26.31 ab
25	Mixture of three species	7.333 a	3.348 abc	4.689 abc	25.76 ab
50	Control	6.444 abc	3.163 c	4.467 c	27.26 a
50	G. intraradices	5.611 abcd	3.277 abc	4.611 abc	27.45 a
50	G. mossae	5.389 bcd	3.544 a	4.543 bc	26.27 ab
50	G. hoei	4.833 cd	3.532 ab	4.611 abc	26.80 ab
50	Mixture of three species	5.833 abcd	3.335 abc	4.733 abc	27.03 ab

Means with different letters in each column have significant difference at 5% probability level.

Leaf area index

In this study, the highest leaf area index (3.5) was related to non-use of phosphorus fertilizer with irrigation after 70 mm of pan evaporation, and the lowest (3.1) was associated with non-use of phosphorus chemical fertilizer and irrigation after 150 of the pan evaporation. Dehydration at levels of 25 and 50% of recommended phosphorus fertilizer dose did not have a significant effect on leaf area index of purple coneflower leaves. In the case of non-application of phosphorus fertilizer, water reduction with irrigation after 70 to 150 mm of pan evaporation reduced the leaf area index to 11.4% (*Fig. 2*). According to the results of this study, application of phosphorus prevented the reduction of leaf areas in low-irrigation conditions. The positive effect of phosphorus fertilizer application on the increase of plant tolerance to dehydration in terms of leaf growth has been also reported by Jamali (2013) in *Coriandrum sativum* herb. Phosphorus

is an essential nutrient for leaf growth, which plays an important role in the production of new leaves and increase of the area of each leaf in plants (Fletcher et al., 2004; Trindade et al., 2010). Anatomical studies have revealed that, using phosphorus fertilizer increases the length of leaf cells which increases leaf growth (Esmail et al., 2014).

In the present study, the maximum leaf area index was 3.5% for 50% of recommended dose of phosphorus fertilizer with G. mossae, and the lowest was associated with the application of 25% of recommended dose of phosphorus fertilizer without mycorrhiza application. At phosphorus fertilizer level of 25% and nonapplication of phosphorus fertilizer, none of the mycorrhizal treatments had a significant effect on leaf area index of purple coneflower. Nevertheless, in application of 50% of recommended phosphorus fertilizer dose, the application of G. mossae increased the leaf area index of purple coneflower by 7.8% (Table 3). The positive effect of mycorrhiza on the growth of plant leaves has been also reported by other researchers. In a study conducted on Coriaria nepalensis, Bargali and Bargali (2009) observed that, the application of mycorrhiza causes a 17% increase in the leaf area of C. nepalensis. In the present study, differences were observed between the studied species of mycorrhiza in terms of effectiveness on leaf area index. Kumar et al. (2009) in a study, evaluated the effects of two types of mycorrhizal fungi on Salvia officinalis growth and there was a significant difference between the species of mycorrhizal fungi in terms of leaf area. Thus, one of the species increased leaf area of S. officinalis by 45%, and G. mossae increased the leaf area of peppermint by 85%.

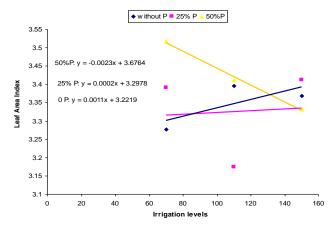


Figure 2. Effect of phosphorous on leaf area index under irrigation levels

Essential oil yield and percentage

In this study, the highest percentage of essential oil was related 25% of recommended dose of phosphorus fertilizer and *G. hoei*, and the lowest value was associated with 50% of recommended dose of phosphorus fertilizer alone. In this study, in the case of non-application of mycorrhiza, 50% of the recommended dose decreased the percentage of purple coneflower essential oil by 8.3%; however, with the use of mycorrhiza, no reduction was found in the percentage of essential oil due to the application of phosphorous fertilizer (*Fig. 3*). Similar results have been obtained by Hosseini Valiki et al. (2015) for Rosemary plant and Le et al. (2013) for *Salvia miltiorrhiza*. Lo et al. (2013) stated that probably, under conditions of increased phosphorus fertilizer levels, growth and early metabolism of the plant were more

affected by phosphorus fertilization and consequently, the production of essential oils in medicinal herbs reduced.

The highest and lowest essential oil yield per unit area was 27.4 and 25.5 g in G. intraradices treatments with irrigation after 150 mm of pan evaporation and nonapplication of the fertilizer after 70 mm of pan evaporation. In this study, an increase of 7.9% was observed in essential oil yield per square meter in only non-application of mycorrhiza with reduced water irrigation after 70 and 150 mm of pan evaporation (Fig. 3). In addition, among the fertilizer treatments, G. mossae fertilizer treatment alone, 50% recommended phosphorus fertilizer alone and 50% of recommended dose of phosphorus fertilizer with G. intraradices significantly increased the essential oil yield; however, other fertilizer compounds did not have a significant effect on the yield of essential oil. Therefore, the effect of application of fertilizer on essential oil yield depends on mycorrhiza species and phosphorus level. Habibzadeh (2015) reported that the degree of coexistence of different mycorrhiza species with plants is different at different levels of phosphorus fertilizer; this is due to structural and secretion changes of the roots at different levels of chemical phosphorus fertilization. In the present study, high levels of phosphorus fertilizer with application of mycorrhiza species alone reduced essential oil content. At high levels of phosphorus fertilizer application, the amount of carbohydrate secretion from plant roots decreased and the thickness of the epidermis layer of the root increased which reduced the coexistence of fungi with plants (Habibzadeh, 2015).

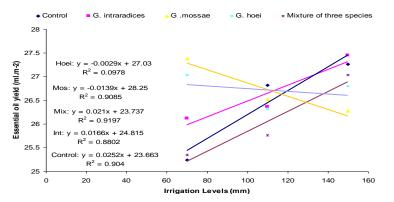


Figure 3. Effect of mycorhiza on essential oil yield under irrigation levels

Percentage of colonization

The highest percentage of root colonization of 58.6% was observed in the treatment of *G. intraradices* alone and with irrigation after 110 mm of pan evaporation and the lowest (21.33%) in the application of 25% of recommended dose of phosphorus fertilizer with *G. hoei* was obtained for irrigation after 150 mm of pan evaporation. According to the results obtained from this study, dehydration had a significant effect on the percentage of root colonization in *G. mossae* treatment alone. In the application of *G. mossae* alone, by decreasing irrigation water, 32.5% of root colonization was reduced (*Table 3*). At irrigation level after 150 mm of evaporation, fertilizer treatment had no significant effect on the root colonization percentage. At irrigation level after 110 mm of pan evaporation of some fertilizer treatments, a significant increase was observed in percentage of root colonization. At irrigation level after evaporation of 110 mm from the evaporation pan, application of *G. intraradices* and *G. mossae* treatments alone and 25% of recommended dose of phosphorus fertilizer in addition to G. *hoei*, increased this trait by 93.4, 87.9 and 74.2%, respectively. According to the results, the G. *intraradices* species can be considered as a superior species in the establishment of coexistence with purple coneflower.

Biological yield and shoot fresh weight

In this study, the highest wet and biological yields were obtained as 303.6 and 235 g in 50% of recommended dose of phosphorus fertilizer with G. mossae and irrigation after 70 mm of pan evaporation. The lowest wet and biological yields were observed as 108 and 65.4 g, respectively, in treatments with 50% of recommended dose of phosphorus fertilizer together with G. hoei and 50% of recommended dose of phosphorus fertilizer with a mixture of mycorrhizal fertilizers at irrigation after 150 mm of pan evaporation. From the results, irrigation water reduction had negative effect on wet and biological yields per square meter. With decrease in irrigation water from after 70 to 150 mm of pan evaporation, the highest reduction of 62.4% was achieved in the application of 25% of recommended dose of phosphorus fertilizer alone. Nevertheless, in the fertilizer mixture of G. intraradices, G. hoei and a mixture of fertilizers alone and 25% of recommended dose of phosphorus fertilizer with G. intraradices, dehydration did not affect the wet and biological yields (Table 4). Research has shown that by decreasing irrigation water, the accumulation of dry matter and the rate of water absorption reduces (Nazarli and Zardashti, 2010). The absorption of water and food in the plant is dependent on the activity of the roots, and in the case of dehydration, root growth and absorption activity of the roots will be reduced (Boomsma and Wyn, 2008). On the other hand, decrease in dry weight due to dehydration can be as a result of reduced assimilate production and the capacity to absorb assimilates for growth (Yardanova and Popova, 2007).

Irrigation levels (mm of pan	Phosphorus fertilizer levels (% of optimal dose)	Mycorrhiza specie	Root colonization (%)	Plasma membran e stability	Shoot fresh weight (g/plant)	Biological yield (g/m ²)	Carotenoid (mg/g)	RWC (%)	Stoma length (mm)	Stoma width (mm)
		Control	47.50 а-е	17.83 c	258.4 a-d	162.1 a-h	3.417 e	48.49 abc	5.833 cd	4.000 a-e
		G. intradices	54.33 abc	22.33 abc	201.1 d-i	141.0 b-k	3.665 de	48.09 a-d	6.167 bcd	4.333 а-е
	0	G. mossae	28.00 e-i	25.17 ab	277.7 ab	169.7 a-h	3.783 cde	34.82 b-g	7.000 abc	4.333 а-е
		G. hoei	22.00 hi	25.50 a	212.8 c-h	164.1 a-h	5.160 a-e	37.59 b-g	6.167 bcd	5.167 abc
		Mix	28.67 e-i	22.83 abc	170.2 g-m	156.3 a-i	5.347 a-e	42.59 a-f	6.833 abc	5.667 a
		Control	30.67 e-i	22.17 abc	257.5 a-d	169.1 a-h	6.060 abc	41.59 a-g	5.667 cd	3.667 а-е
	25	G. intradices	26.17 f-i	20.67 abc	185.5 f-l	139.5 b-k	4.648 a-e	41.96 a-g	4.833 d	3.167 cde
70		G. mossae	44.50 a-f	20.83 abc	267.3 abc	180.1 a-f	5.493 a-e	40.81 a-g	7.500 ab	4.500 a-d
		G. hoei	52.33 a-d	23.17 ab	216.3 c-h	172.4 a-g	4.600 a-e	28.16 fg	6.833 abc	5.333 ab
		Mix	31.00 e-i	23.67 ab	203.2 d-i	141.5 b-k	4.362 a-e	43.99 a-f	5.667 cd	4.000 a-e
	50	Control	28.00 e-	24.00 ab	268.8 abc	199.5 abc	5.813 a-d	43.72 a-f	6.667 abc	3.667 а-е
		G. intradices	41.50 a-g	24.17 ab	188.4 e-k	149.6 a-k	6.093 abc	32.56 c-g	7.167 abc	4.500 a-d
		G .mossae	35.50 c-i	21.00 abc	303.6 a	235.8 a	3.273 e	32.26 c-g	7.000 abc	5.167 abc
		G. hoei	41.00 a-h	20.00 bc	193.6 e-j	142.3 b-k	4.925 a-e	38.60 b-g	5.667 cd	3.000 de
		Mix	45.17 a-f	20.00 bc	263.5 abc	111.3 d-k	4.320 a-e	44.66 a-f	5.833 cd	2.333 e
		Control	30.33 e-i	21.33 abc	129.2 lmn	90.48 g-k	6.255 ab	51.59 ab	6.500 abc	3.833 а-е
		G. intradices	58.67 a	23.83 ab	114.3 mn	97.14 e-k	5.907 a-d	43.60 a-f	6.500 abc	3.333 b-е
	0	G. mossae	57.00 ab	23.00 abc	132.2 k-n	119.1 c-k	4.755 a-e	33.68 c-g	6.500 abc	4.000 a-e
		G. hoei	36.50 c-i	21.33 abc	202.0 d-i	159.9 a-h	6.255 ab	34.77 b-g	6.167 bcd	3.667 а-е
		Mix	37.50 c-i	23.17 ab	211.8 c-h	163.1 a-h	4.900 a-e	40.38 a-g	6.000 bcd	3.333 b-е

Table 4. Comparison of the mean of studied traits under the influence of irrigation levels, phosphorus fertilizer levels and mycorrhizal fungal species

APPLIED ECOLOGY AND ENVIRONMENTAL RESEARCH 16(5):6453-6468. http://www.aloki.hu • ISSN 1589 1623 (Print) • ISSN 1785 0037 (Online) DOI: http://dx.doi.org/10.15666/aeer/1605_64536468 © 2018, ALÖKI Kft., Budapest, Hungary

Rafat et al.: Reduction possibility of phosphorus using with the application of mycorrhiza in purple coneflower (*Echinacea purpurea* L.) through physiological traits and essence yield under different irrigation levels - 6463 -

				•						
		Control	38.50 b-i	22.67 abc	257.6 a-d	224.8 ab	5.907 a-d	40.96 a-g	7.000 abc	3.667 а-е
		G. intradices	42.33 a-g	23.83 ab	220.0 b-g	211.3 ab	6.602 a	28.20 fg	6.667 abc	3.333 b-е
110	25	G. mossae	29.67 e-i	23.83 ab	247.0 а-е	142.2 b-k	4.178 b-e	38.89 b-g	7.000 abc	4.667 a-d
		G. hoei	52.83 a-d	22.83 abc	231.9 b-f	194.9 abcd	4.897 a-e	43.50 a-f	6.167 bcd	4.167 a-e
		Mix	30.17 e-i	21.17 abc	237.6 b-f	152.6 a-j	4.975 a-e	36.76 b-g	6.500 abc	4.833 a-d
		Control	27.50 f-i	20.67 abc	213.9 c-h	181.5 a-e	5.112 а-е	48.78 abc	7.167 abc	4.667 a-d
		G. intradices	41.83 a-g	21.50 abc	246.0 а-е	169.3 a-h	5.800 a-d	45.93 a-f	6.000 bcd	3.667 а-е
	50	G. mossae	36.50 c-i	21.17 abc	212.9 c-h	196.1 a-d	5.447 a-e	37.22 b-g	5.833 cd	3.333 b-e
		G. hoei	23.00 ghi	24.00 ab	245.1 b-f	166.4 a-h	4.178 b-e	24.68 g	5.833 cd	3.667 а-е
		Mix	27.33 f-i	24.67 ab	224.1 b-g	180.2 a-f	4.505 a-e	37.90 b-g	6.500 abc	4.667 a-d
		Control	38.50 b-i	23.83 ab	140.4 j-n	97.57 e-k	4.302 a-e	45.05 a-f	6.500 abc	4.333 а-е
		G. intradices	42.33 a-g	24.67 ab	157.7 h-n	85.55 g-k	3.825 cde	29.26 efg	6.500 abc	3.667 а-е
	0	G. mossae	41.50 a-g	23.50 ab	194.0 e-j	159.2 a-h	4.213 b-e	34.38 b-g	6.333 bcd	4.333 а-е
		G. hoei	32.50 e-i	22.50 abc	233.7 b-f	157.4 a-i	5.140 a-e	45.71 a-f	6.833 abc	4.000 а-е
		Mix	33.83 d-i	22.50 abc	134.9 k-n	98.00 e-k	4.830 a-e	30.33 d-g	6.167 bcd	3.667 а-е
		Control	38.17 b-i	25.83 a	112.4 mn	92.71 f-k	5.495 a-e	39.63 a-g	6.167 bcd	4.333 а-е
		G. intradices	39.17 b-i	23.00 abc	138.9 j-n	98.82 e-k	5.867 a-d	56.49 a	8.000 a	4.000 а-е
150	25	G. mossae	33.83 d-i	23.17 ab	147.8 i-n	100.1 e-k	4.310 a-e	39.99 a-g	6.667 abc	4.000 а-е
		G. hoei	21.33 i	21.17 abc	122.5 mn	69.88 jk	4.555 a-e	37.68 b-g	6.500 abc	4.000 а-е
		Mix	28.50 e-i	23.00 abc	120.2 mn	65.41 k	5.082 а-е	46.28 а-е	5.833 cd	3.000 de
		Control	32.83 e-i	20.83 abc	132.1 k-n	83.18 h-k	5.572 а-е	41.45 a-g	6.167 bcd	4.167 а-е
		G. intradices	42.33 a-g	22.33 abc	117.9 mn	72.63 ijk	4.218 a-e	48.52 abc	7.167 abc	4.333 а-е
	50	G. mossae	38.50 b-i	22.00 abc	114.3 mn	99.33 e-k	5.585 a-e	46.66 а-е	7.167 abc	4.333 а-е
		G. hoei	42.33 a-g	23.00 abc	108.1 n	182.4 a-e	5.033 а-е	41.25 a-g	6.667 abc	3.333 b-е
		Mix	42.50 a-g	21.17 abc	135.4 k-n	87.47 g-k	6.477 ab	35.53 b-g	5.833 cd	2.333 e

Means with different letters in each column have significant difference at 5% probability level.

In this study, application of fertilizers, especially in dehydration, has a moderate effect on resistance to dehydration in plants. In irrigation after 110 mm of pan evaporation, most fertilizer combinations cause a significant increase in wet and biological yields. The most desirable fertilizer compounds with irrigation after 110 mm of pan evaporation in terms of wet and biological yields, were 25% of recommended dose of phosphorus fertilizer alone, 25% of recommended dose of phosphorus fertilizer combined with G. mossae, 50% recommended phosphorus fertilizer dose with G. intraradices and 50% of recommended dose of phosphorus with G. hoei. Various studies have shown that phosphorus fertilizers can play an important role in increase in the resistance of plants to dehydration (Mirabello et al., 2013). On the other hand, mycorrhizal fertilizers can increase the water access of plants by increasing the absorption rate of the roots and reducing the impact of dehydration on plants (Sharma et al., 2015). It seems that in environmental conditions, moderate dehydration enhances the efficiency of phosphorous and mycorrhizal fertilizers in the growth of purple coneflower. The application of phosphorous fertilizer in moderate dehydration conditions increased biological yield of purple coneflower, which is probably due to reduced plant access to phosphorus in dehydrated conditions. Studies have shown that by reducing irrigation water, plant access to soil phosphorus decreases linearly; therefore, increase in the amount of phosphorus available in the soil through fertilization can play an effective role in increasing plant growth in dehydration conditions (Mirabello et al., 2013). Mycorrhizal fertilizers have also shown little impact in full irrigation conditions in different studies, while more effectiveness of this group of microorganisms has been obtained in dehydration conditions (Krishnakumar et al., 2013). This is because in dehydration conditions, the role of mycorrhizae becomes more pronounced by restricting plant access to growth resources such as fertilizers and water (Krishnakumar et al., 2013). In dehydrated conditions, mycorrhizae increase the

absorption level and the amount of water absorbed by the plant (Sharma et al., 2015). However, researchers believe that in severe dehydration, the growth and activity of mycorrhizal can be reduced (Krishnakumar et al., 2013) and thus, these fertilizers cannot have a positive effect on plants in severe dehydration. In a study, Khalili et al. (2014) examined the effects of different levels of phosphorus fertilizer on *Lepidium sativum* herb. Based on the results of that study, application of phosphorous fertilizer increased the wet yield of peppermint significantly. However, in this study, there was a difference in the effectiveness of different species of mycorrhizal fungi in plant growth. Hedayati Mahdi Abadi et al. (2015) examined the effect of *G. mossae* and *G. intraradices* species on Caraway plant and observed that *G. intraradices* species did not have a significant effect on Caraway biomass, but *G. mossae* caused a significant increase in the biomass.

Photosynthetic pigments

The highest leaf carotenoid content of 6.6 mg per gram of shoot fresh weight was obtained with the treatment of 25% of recommended dose of phosphorus fertilizer combined with G. intraradices in irrigation after 110 mm of pan evaporation and the lowest values of 3.4 and 3.2 mg per gram were obtained in two treatment combination of 25% recommended phosphorus fertilizer. The dose was combined with a mixture of mycorrhizal fertilizers and 50% of recommended dose of phosphorus fertilizer combined with G. mossae with irrigation after 70 mm of pan evaporation. At irrigation after 70 mm of pan evaporation, fertilizer treatment including 25% of recommended dose of phosphorus fertilizer alone, 50% of recommended dose of phosphorus fertilizer alone and 50% of recommended dose of phosphorus fertilizer combined with G. intraradices increased leaf carotenoid content by 77.3, 70.1 and 78.3%, respectively (Table 4). Chlorophyll content decreased under the influence of dehydration. At 25% of the recommended phosphorus fertilizer dose, by decreasing irrigation water from 70 to 150 mm pan evaporation, a decrease of 8.2% was observed in chlorophyll a content. In this study, a non significant increase was observed in chlorophyll content in only 25% of the recommended phosphorus fertilizer dose with reduced water irrigation after 70 to 150 mm of pan evaporation (Fig. 4). Dehydration reduces chlorophyll content by reducing the amount of chlorophyll produced and increasing its degradation (Rapparini et al., 2013). Chlorophyll a and carotenoid content were not affected by mycorrhiza but chlorophyll b content was only affected by mycorrhiza which decreased it. Robinson et al. (2014) showed that the application of mycorrhiza increases the chlorophyll b content in sesame.

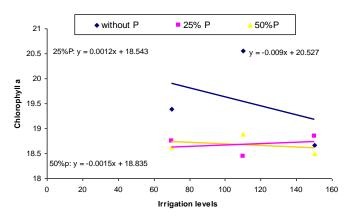


Figure 4. Effect of phosphorous on Chlorophyll a under irrigation levels

Plasma membrane stability

In this study, in all the combinations of phosphorus fertilizer and mycorrhiza species, dehydration had no significant effect on plasma membrane stability and only in non-application of fertilizer, did reduction in irrigation water after 70 to 150 mm of evaporation caused a decrease of 33.7% in plasma membrane stability. In this study, in irrigation after 70 mm of pan evaporation, a number of combinations of phosphorus fertilizer and mycorrhiza had a significant effect on the stability of the plasma membrane. At this irrigation level, the treatments of *G. mossae* and *G. hoei* application alone, 25% of recommended dose of phosphorus fertilizer with *G. hoei*, 25% of recommended dose of phosphorus fertilizer with a mixture of fertilizers, 50% of recommended dose of phosphorus fertilizer alone and

Stoma properties and relative water content

According to the ANOVA results, traits of interactions between irrigation levels, phosphorous fertilizer levels and mycorrhiza species had a significant effect on aperture length and width (Table 2). In this study, the maximum aperture length of 8 µm in the treatment combination was observed for 25% of recommended dose of phosphorus fertilizer with G. intraradices and irrigation after 150 mm of pan evaporation. The minimum (4.8 µm) was associated with the application of 25% of recommended dose of phosphorus fertilizer with G. intraradices and irrigation after 70 mm of pan evaporation. In addition, the maximum aperture width of 5.6 µm was observed in the mixture of mycorrhizal fertilizers alone with irrigation after 70 mm of pan evaporation and the lowest (2.3 µm) was associated with the treatment of 50% recommended phosphorus fertilizer with a mixture of mycorrhizal fertilizers and irrigation after 150 mm of pan evaporation. In this study, a significant increase of 65% for the aperture length was observed only at 25% of recommended dose of phosphorus fertilizer with G. intraradices and reduced irrigation water at irrigation after 70 to 150 mm of pan evaporation. Moreover, except for the application of mixture of fertilizers alone or with 50% of recommended dose of phosphorus fertilizer, there was no significant difference between the irrigation levels in terms of aperture width in the fertilizer treatments. In the mixture of fertilizers alone, reducing irrigation water after 70 to 110 mm of pan evaporation decreased the aperture width by 2.4%. In the treatment of a mixture of fertilizers with 50% of the recommended dose of phosphorus fertilizer in irrigation treatment after 150 mm of pan evaporation, the aperture width was 50% lower than the case of irrigation after 110 mm of pan evaporation (Table 4). Thus, in this plant, in the presence of mycorrhiza and conditions of dehydration, the aperture length increases and their width decreases, this will lead to higher carbon dioxide input and a decrease in transpiration.

In this study, except for *G. intraradices* application alone, relative water content was not affected by irrigation levels in the fertilizer treatments. In the application of *G. intraradices* alone, by reducing irrigation after 70 and 150 mm of pan evaporation, a decrease of 39.2% in relative water content was observed (*Table 3*).

Conclusion

The results of this experiment prove that the application of mycorrhiza prevented a significant change in plant production due to dehydration by increasing leaf area and the production of flowering shoots, even under the conditions of less phosphorus fertilizer application. Changes in physiological traits, especially, the plasma membrane stability and aperture movements with the application of mycorrhiza, led to an increase in plant cellular power in the continuation of metabolic reactions and the production of essential oils also increased with mycorrhizal application even under extreme stress conditions. Reduction to at least, 50% of phosphorus consumption without significantly reducing the production of purple coneflower in the case of dehydration.

REFERENCES

- [1] Allen, R. G., Pereira, L. S., Raes, D., Smith, M. (1998): Crop Evapotranspiration. Guidelines for Computing Crop Water Requirements. – FAO Irrigation and Drainage Paper 56. FAO, Rome.
- [2] Arnon, D. I. (1949): Determination of chlorophyll concentration in leaf tissues of plants. – Plant Physiol. 24: 1.
- [3] Arshad, M., Adnan, M., Ahmed, S., Karim Khan, A., Ali, I., Ali, M., Ali, A., Khan, A., Anwar Kamal, M., Gul, F., Ayaz Khan, M. (2016): Integrated effect of phosphorus and zinc on wheat crop. – American-Eurasian J. Agric. & Environ. Sci. 16(3): 455-459.
- [4] Asch, F., Andersen, M. N., Jensen, C. R., Mogensen, V. O. (2001): Ovary abscisic acid concentration does not induce kernel abortion in field-grown maize subjected to drought. – European Journal of Agronomy 15: 119-129.
- [5] Bargali, K., Bargali, S. S. (2009): Effect of phosphorus nutrition on growth and mycorrhizal dependency of *Coriaria nepalensis* seedlings. – Nature and Science 7(6): 19-24.
- [6] Boomsma, C. R., Vyn, T. J. (2008): Maize drought tolerance: Potential improvements through arbuscular mycorrhizal symbiosis? Field Crops Research 108: 14-31.
- [7] Chevallier, A. (1996): The Encyclopedia of Medicinal Plants. Dorling Kindersley Ltd. Publ., London.
- [8] DaCosta, M., Huang, B. (2007): Drought survival and recuperative ability of bentgrass species associated with changes in abscisic acid and cytokinin production. – JASHS 132: 60-66.
- [9] Das, D. (2015): A Contribution to the vesicular arbuscular mycorrhizal fungal status on twenty selected medicinal plants of Pandam forest in Darjeeling Himalaya, West Bengal, India. – Journal of Environmental Science, Toxicology and Food Technology 9: 61-71.
- [10] Elbon, A., Whalen, J. K. (2014): Phosphorus supply to vegetable crops from arbuscular mycorrhizal fungi: a review. – Biological Agriculture & Horticulture: An International Journal for Sustainable Production Systems 31(2): 73-90.
- [11] Esmail, A. O., Sediq Yasin, H., Jalal Mahmood, B. (2014): Effect of levels phosphorus and iron on growth, yield and quality of flax. Journal of Agriculture and Veterinary Science 7: 7-11.
- [12] Evers, J. B., van der Krol, A. R., Vos, J., Struik, P. C. (2011): Understanding shoot branching by modelling form and function. Trends in Plant Science 16: 464-467.
- [13] Fazeli Rostampour, M., Yarnia, M. Rahimzadeh Khoee, F. Seghatoleslami, M. J., Moosavi, G. R. (2013): Physiological response of forage sorghum to polymer under water deficit conditions. – Agronomy Journal 105(4): 951-959.

- [14] Fletcher, A. L., Mooe, D. J., Scott, W. R. (2004): Leaf appearance and primordia initiation of 'Challenger' sweet corn in response to phosphorus. Agronomy 4: 84-91.
- [15] Habibzadeh, Y. (2015): Effects of phosphorus levels on dry matter production and root traits of chickpea plants in presence or absence of Arbuscular mycorrhizal fungi. – Journal of Agricultural Science and Food Technology 1(1): 1-6.
- [16] Hammond, J. P., White, P. J. (2008): Sucrose transport in the phloem: integrating root responses to phosphorus starvation. Journal of Experimental Botany 59: 93-109.
- [17] Hedayati Mahdi Abadi, B., Ganjali, H. R., Mobasser, H. R. (2015): Effect of mycorrhiza and phosphorus fertilizer on some characteristics of black cumin. – Biological Forum -An International Journal 7(1): 1115-1120.
- [18] Hosseini Valiki, S. R., Ghanbari, S., Akbarzadeh, M., Ghasempor Alamdari, M., Golmohammadzadeh, S. (2015): Effect of organic and chemical fertilizers on dry yield, essential oil and compounds on rosemary (*Rosemarinus officinalis* L.). – Biological Forum - An International Journal 7(1): 773-782.
- [19] Khalil, S. E., Yousef, R. M. M. (2014): Interaction effects of different soil moisture levels, arbuscular mycorrhizal fungi and three phosphate levels on: i- growth, yield and photosynthetic activity of garden cress (*Lepidium sativum* L.) plant. International Journal of Advanced Research 2: 723-737.
- [20] Khan, M. S., Ahmad, E., Zaidi, A., Oves, M. (2013): Functional Aspect of Phosphate-Solubilizing Bacteria: Importance in Crop Production. – In: Maheshwari, D. K., Aeron, A., Saraf, M. (eds.) Bacteria in Agrobiology: Crop Productivity. Springer, Berlin, pp. 237-263.
- [21] Kotoky, R., Rabha, A., Kanjilal, P. B. (2015): Root yield and yield attributes of *Aristolochia indica* L. (Piperales: Aristolochiaceae) as effected by different spacing and fertilizer treatments in the North-East India. – Brazilian Journal of Biological Sciences 2: 235-243.
- [22] Khalilvand, E., Yarnia, M. (2016): Effect of methanol foliar application on nutrient content and RWC of sugar beet under water deficit stress. – Bangladesh Journal of Botany 45(5): 1069-1074.
- [23] Krishnakumar, S., Balakrishnan, N., Muthukrishnan, R., Ramesh Kumar, S. (2013): Myth and mystery of soil mycorrhiza: A review. African Journal of Agricultural Research 8(38): 4706-4717.
- [24] Kumar, R., Chandra, R. (2009): Influence of PGPR and PSB on rhizobium leguminosarum bv. viciae strain competition and symbiotic performance in Lentil. World Journal of Agricultural Sciences. 4(3): 297-301.
- [25] Levitt, J. (1980): Response of plants to environmental stresses. Vol. II. Academic Press. Inc., New York, pp. 279.
- [26] Lu, L., He, C., Jin, Y. (2013): Effects off the applications of phosphorous and potasium fertilizers at different growth stages on the root growth and bioactive componds of Salvia militiorrhiza Bunge. – Ausralian Journal of Crop Science 7: 1533-1543.
- [27] Mirabello, M. J., Yavitt, J. B., Garcia, B. A. D. M., Harms, K. E., Turner, B. C. B. L., Wright, S. J. (2013): Soil phosphorus responses to chronic nutrient fertilisation and seasonal drought in a humid lowland forest, Panama. – Soil Research 51: 215-221.
- [28] Miyawaki, K., Matsumoto-Kitano, M., Kakimoto, T. (2004): Expression of cytokinin biosynthetic isopentenyltransferase genes in Arabidopsis: tissue specificity and regulation by auxin, cytokinin, and nitrate. The Plant Journal 37: 128-138.
- [29] Mohseni, M., Ardekani, M. R., Vazan, S., Paknezhad, F. (2015): The effect of mycorrhiza inoculation and *azotobacter* strains on the characteristics of the root of *Cuminum Cyminum* in agroecosystem without chemical materials. – J. Appl. Environ. Biol. Sci. 5(6): 96-104.
- [30] Nazarli, H., Zardashti, M. R. (2010): The effect of drought stress and super absorbent polymer (a200) on agronomical traits of sunflower (*Helianthus annuus* L.) under field condition. Cercetări Agronomice în Moldova 3(12): 5-14.

- [31] Pajooheshgar, R., Azizi, M., Nemati, H., Khorasani, R. (2015): Effect of organic substrate and phosphorus fertilization on seed, oil yields and composition of medicinal pumpkin (*Cucurbita pepo* var. styriaca). – Biological Forum - An International Journal 7(1): 593-601.
- [32] Rapparini, F., Penuelas, J. (2013): Mycorrhizal Fungi to Alleviate Drought Stress on Plant Growth, Use of Microbes for the Alleviation of Soil Stresses. – In: Egamberdieva, D., Lugtenberg, B. (eds.) Use of Plant Growth-Promoting Rhizobacteria to Alleviate Salinity Stress in Plants. Vol. 1, pp. 21-42. Springer, New York.
- [33] Robinson, J., Nithya, K., Ramya, R., Karthikbalan, B., Kripa, K. (2014): Effect of vesicular arbuscular mycorrhiza *Glomus fasiculatum* on the growth and physiological response in *Sesamum indicum* L. International Letters of Natural Sciences 23: 47-62.
- [34] Salvucci, M. E., Bartaa, C., Byersa, J. A., Canarini, A. (2010): Photosynthesis and assimilate partitioning between carbohydrates and isoprenoid products in vegetatively active and dormant guayule: physiological and environmental constraints on rubber accumulation in a semiarid shrub. Physiologia Plantarum 140: 368-379.
- [35] Sharma, N., Yadav, K., Cheema, J., Badda, N. and Aggarwal, A. (2015): Arbuscular mycorrhizal symbiosis and water stress: a critical review. – Pertanika J. Trop. Agric. Sci. 38(4): 427-453.
- [36] Trindade, R. S., Paulo Araújo, A., Grandi Teixeira, M. (2010): Leaf area of common bean genotypes during early pod filling as related to plant adaptation to limited phosphorus supply. – R. Bras. Ci. Solo 34: 115-124.
- [37] Yadav, A., Aggarwal, A. (2015): The associative effect of arbuscular mycorrhizae with *Trichoderma viride* and *Pseudomonas fluorescens* in promoting growth, nutrient uptake and yield of *Arachis hypogaea* L. New York Science Journal 8(1): 101-108.
- [38] Yordanova, R., Popova, L. (2007): Effect of exogenous treatment with salicylic acid on photosynthetic activity and antioxidant capacity of chilled wheat plants. Gen. Appl. Plant Physiology 33(3-4): 155-170.